

## Nimbus V

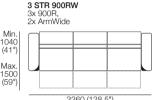
## Packages: 3 Seaters

### Packages

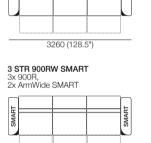
Min. 1040

(41") Max 1500 (59")

RW (Recliner + Wide Arms) | RC (Recliner + Compact Arms) SMART (SMART Pockets™) | Modules Depth 1040–1500 (41–59")



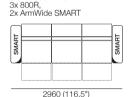









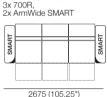
3 STR 800RW

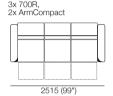


3 STR 800RW SMART



3 STR 700RW





3 STR 700RC



3 STR 700RC SMART

Effective August 2021. Nimbus V uses TouchGlide® Technology. The weight limit for the recliner mechanism used in Nimbus V is 130kg (286.5lb). The weight limit for Nimbus V footrest is 15kg (33lb). Maximum allowable subwoofer dimensions: Height: 415 (16.5") Width: 220 (8.75") Depth: 640 (25.25"). As King Living has a policy of continuous improvement, changes to products and specifications may be made without prior notice. Images and drawings are representative of design only. Accessories not included.

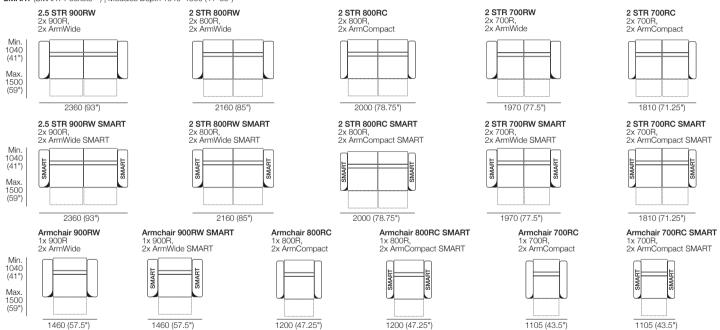
IMPORTANT: ALWAYS FULLY RETRACT THE FOOTREST BEFORE SITTING IN OR GETTING OUT OF THE RECLINER. To avoid damage to your recliner, the reclining function should only be operated when you are seated in the recliner. Any open footrests, which have a 15kg (33lb) weight limit, must be closed before getting out of or into the seat. Sliding forward over the footrest to get out of the seat or getting into a fully reclined seat may cause damage to the mechanism of the recliner and can result in the sofa tipping forward in extreme cases. This built-in tipping point was specifically designed to preserve the integrity of the mechanism if too much pressure is placed on it and to avoid permanent damage. Damage caused by improper use of Recliners will not be covered under Warranty.

# Nimbus V

## Packages: 2 Seaters | Armchairs

**Packages** 

RW (Recliner + Wide Arms) | RC (Recliner + Compact Arms) SMART (SMART Pockets<sup>TM</sup>) | Modules Depth 1040–1500 (41–59")



Effective August 2021. Nimbus V uses TouchGilde® Technology. The weight limit for the recliner mechanism used in Nimbus V is 130kg (286.5lb). The weight limit for Nimbus V footrest is 15kg (33lb). Maximum allowable subwoofer dimensions: Height: 415 (16.5") Width: 220 (8.75") Depth: 640 (25.25"). As King Living has a policy of continuous improvement, changes to products and specifications may be made without prior notice. Images and drawings are representative of design only. Accessories not included.

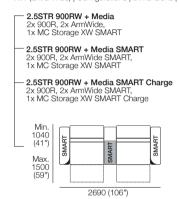
IMPORTANT: ALWAYS FULLY RETRACT THE FOOTREST BEFORE SITTING IN OR GETTING OUT OF THE RECLINER. To avoid damage to your recliner, the reclining function should only be operated when you are seated in the recliner. Any open footrests, which have a 15kg (33lb) weight limit, must be closed before getting out of or into the seat. Sliding forward over the footrest to get out of the seat or getting into a fully reclined seat may cause damage to the mechanism of the recliner and can result in the sofa tipping forward in extreme cases. This built-in tipping point was specifically designed to preserve the integrity of the mechanism if too much pressure is placed on it and to avoid permanent damage. Damage caused by improper use of Recliners will not be covered under Warranty.

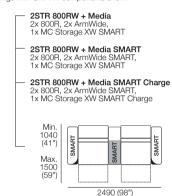
# Nimbus V

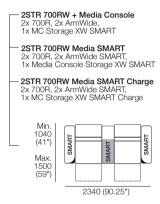
### Modules + Media Consoles | General Dimensions

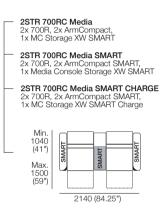
### Modules + Media Consoles: MC or MC Wedge

RW (Recliner + Wide Arms) | RC (Recliner + Compact Arms) | SMART (SMART Pockets™) | Charge (Wireless Device Charging) XW (Extra Wide) | Configurations | Dimensions | Drawings with SMART components shown

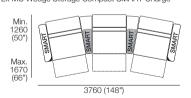








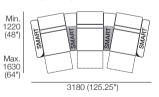
#### 3STR 900RC + MC Wedge Storage SMART Charge 3x 900R, 2x ArmCompact SMART, 2x MC Wedge Storage Compact SMART Charge











Effective August 2021. Nimbus V uses TouchGilde® Technology. The weight limit for the recliner mechanism used in Nimbus V is 130kg (286.5lb). The weight limit for Nimbus V footrest is 15kg (33lb). Maximum allowable subwoofer dimensions: Height: 415 (16.5") Width: 220 (8.75") Depth: 640 (25.25"). As King Living has a policy of continuous improvement, changes to products and specifications may be made without prior notice. Images and drawings are representative of design only. Accessories not included.

IMPORTANT: ALWAYS FULLY RETRACT THE FOOTREST BEFORE SITTING IN OR GETTING OUT OF THE RECLINER. To avoid damage to your recliner, the reclining function should only be operated when you are seated in the recliner. Any open footrests, which have a 15kg (33lb) weight limit, must be closed before getting out of or into the seat. Sliding forward over the footrest to get out of the seat or getting into a fully reclined seat may cause damage to the mechanism of the recliner and can result in the sofa tipping forward in extreme cases. This built-in tipping point was specifically designed to preserve the integrity of the mechanism if too much pressure is placed on it and to avoid permanent damage. Damage caused by improper use of Recliners will not be covered under Warranty.